

Update on PROBA-2 TDM and ALPHASAT TDP8 Flight Data

Christian POIVEY, Gerard PLANES CONANGLA, Marco d'ALESSIO,
Reno HARBOE-SORENSEN

ESA ESTEC

OUTLINE



- PROBA-2 TDM
- 2. Summary of PROBA-2 TDM SEE flight data on memories
- 3. ALPHASAT TDP8
- 4. Summary of ALPHASAT TDP8 SEE flight data on memories

PROBA-2



Launched on November 2, 2009 LEO orbit: 713-733 km, 98 degrees inclination

PROBA-2 - TDM




1. TDM:


- a. TID (RADFETs)
- b. Reference SEU monitor
- c. SEL experiment
 - SEL
 - SEU
- d. Flash memory experiment.
- 2. Period analyzed
 - a. March 2010-January 2015
 - (1769 days)

Memories on board TDM/Proba II						
Atmel	mel AT68166 (4*AT60142) 2M x 8					
Alliance Semi.	AS7C34096A-12TI	512K x 8				
Samsung	K6R4008V1D	512K x 8				
ISSI	IS61LV5128AL-12	512K x 8				
ISSI	IS62WV20488BLL	2M x8				
Samsung	K9FG08U0M	1G x 8				

PROBA-2 TDM







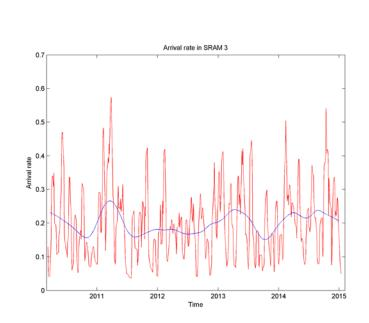
SEL experiment, **SEL** Data



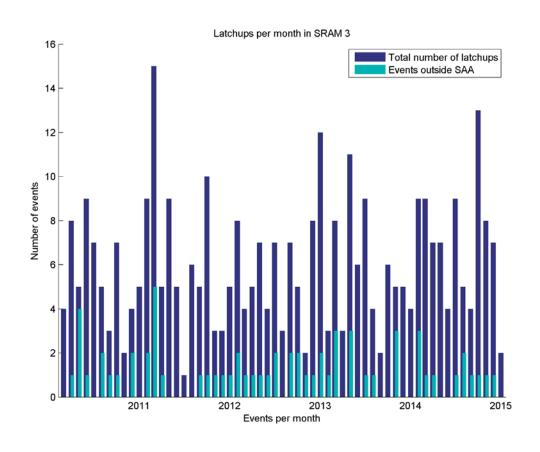
SEL experiment in TDM/Proba-2			Tot	SAA
Alliance Semi.	AS7C34096A-12TI	512K x 8	3	2
Samsung	K6R4008V1D-TI10	512K x 8	8	4
ISSI	IS61LV5128AL-12	512K x 8	357	293
ISSI	IS62WV20488BLL	2M x8	12	5

SEL experiment, SEL Data IS61LV5128AL





Differential latchup rate (smoothed in blue)



SEL experiment, SEL Data Comparison with Calculated Rates



SEL rate prediction was performed for the 4 SRAMs using OMERE under solar maximum conditions, a sensitive volume thickness of 1 micron and 10 mm of Aluminum shielding.

Ground test data was taken at 60°C (average board temperature in-flight ~ 50°C)

Memory	Total (SEL/day)	Trapped Protons (SEL/day)	GCRs (SEL/day)
AS7C34096A-12TI	1.36E-03	1.28E-03	7.30E-05
K6R4008V1D-TI10	2.57E-03	2.40E-03	1.67E-04
IS61LV5128AL-12	1.81E-01	1.54E-01	2.68E-02
IS62WV20488BLL	1.10E-02	1.02E-02	8.82E-04

Observed (SEL/day)
1.70E-03
4.52E-03
2.02E-01
6.8E-3

SEL experiment, SEU Data

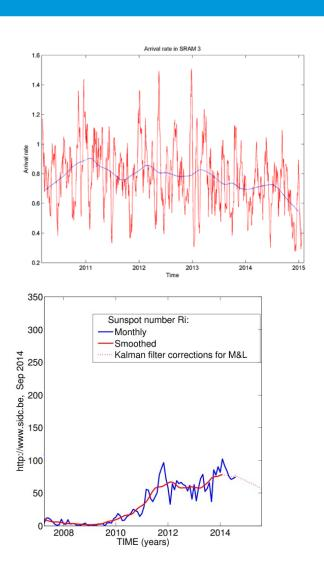


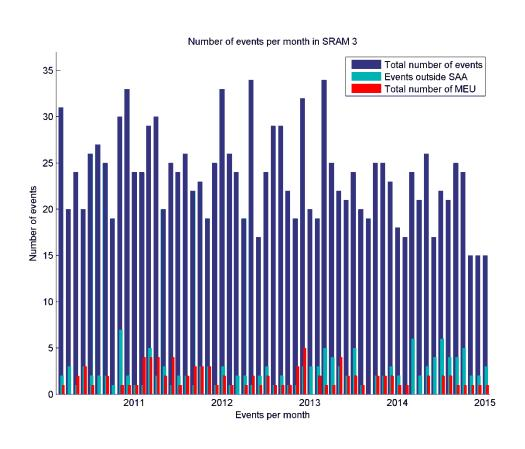
Memory	N º event	Inside SAA	SEU	MEU
AS7C34096A-12TI	1078	88%	1039	39
K6R4008V1D-TI10	966	88%	834	132
IS61LV5128AL-12	1391	90%	1296	95
IS62LWV20488BL	4756	86%	3908	848*

^{*} IS62WV20488BL prone to big MEU (50 MEU of more than 300 bit upsets)

SEL experiment, SEU Data IS62LWV20488BL







SEL experiment, SEL Data Comparison with Calculated Rates



SEU rate prediction was performed using OMERE under solar maximum conditions, a sensitive volume thickness of 1 µm, 10 mm of Aluminum shielding.

Ground test data was taken at 40°C (average board temperature in-flight ~ 50°C)

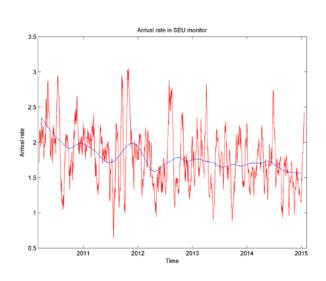
Memory	Total (SEU/day)	Trapped Protons (SEU/day)	GCRs (SEU/day)
AS7C34096A-12TI	0.977	0.913	6.40E-02
K6R4008V1D-TI10	0.790	0.755	3.56E-02
IS61LV5128AL-12	1.22	1.15	7.54E-02
IS62WV20488BLL	4.45	4.13	0.319

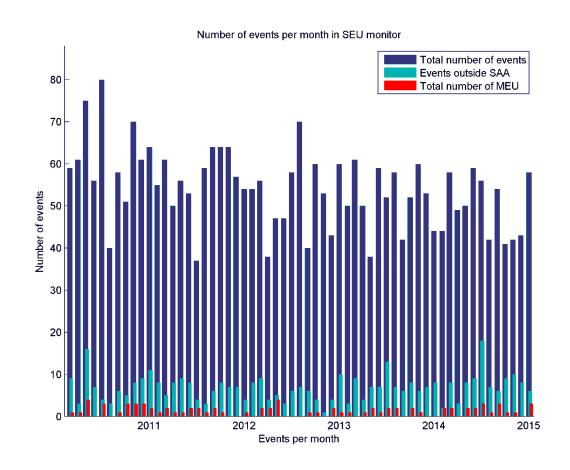
Observed (Event/day)
0.6
0.55
0.79
2.7

Reference SEU monitor Data



3190 events, 87% in SAA 3110 SEU, 80 MEU



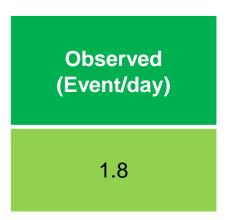


Reference SEU Monitor Data Comparison with Calculated Rates



SEU rate prediction was performed for the AT68166 using OMERE under solar maximum conditions, a sensitive volume thickness of 1 micron and 10 mm of Aluminum shielding

Total	Trapped Protons	GCRs
(SEU/day)	(SEU/day)	(SEU/day)
2.80	2.75	0.049



Flash Memory Experiment Description

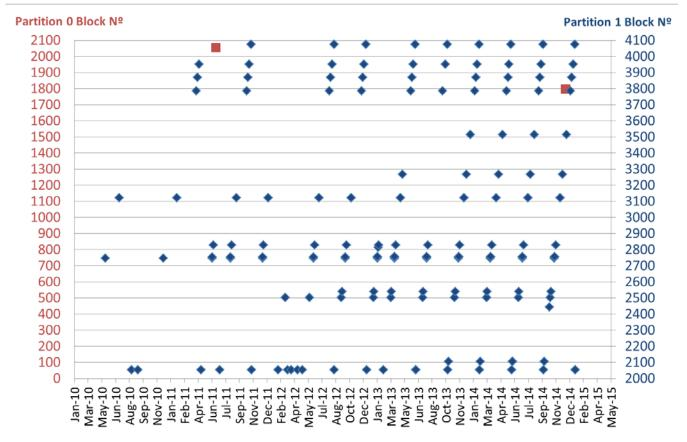


- Flash memory array is composed of 4 Samsung K9F8G08U0M 8 Gbit NAND flash memories
 - a. double (4,2,3) Reed-Solomon Codes
- 2. Flash memory array is split in 2 partitions
 - a. Partition 0: Short term error collection, 10 segments of 200 blocks
 - continuous erase, write and read operations
 - One segment per test cycle tested
 - b. Partition 1: Long Term Storage Mode, 2048 blocks
 - Read only operations, SEU are not corrected
 - one page tested per test cycle

Flash memory experiment, Data



- 3 events in partition 0 (1 event affects 2 bytes in the same page)
- 20 events in partition 1 (2 events affect 2 byte in the same page)
- No SEL
- No SEFI

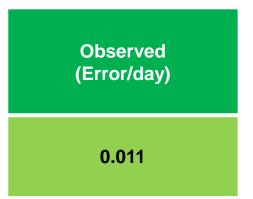


Flash Memory Experiment Comparison with Calculated Rates



SEU rate prediction was performed for the K9F8G08U0M using OMERE under solar maximum conditions, a sensitive volume thickness of 0.2 micron and 10 mm of Aluminum shielding, only for the long time storage partition

Total (Errors/day)	Trapped Protons (Errors/day)	GCRs (Errors/day)
0.010	0.0092	0.0012





Alphasat – TDP8 MTB



1. MTB

- a. TID (RADFETs)
- b. SEL experiment
 - SEL
 - SEU
- c. Reference SEU monitor
- d. Flash memory experiment

2. Period Analyzed

a. SEL: 28/08/2013- 16/12/2014*

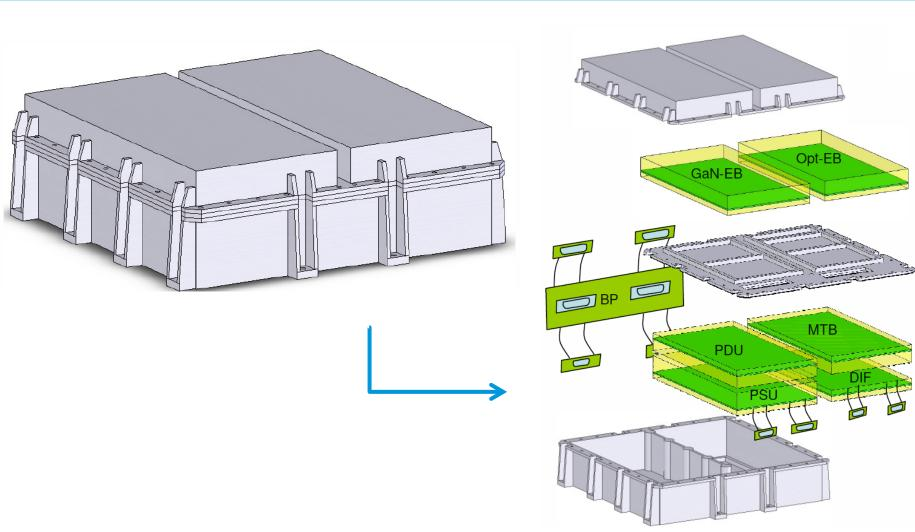
b. SEU: 02/10/2013- 07/5/2014*

- * MTB was off 24/10/2013 - 8/11/2013 and 7/5/2014 - 3/7/2014

Memories on board MTB/ TDP8 Alphasat				
ISSI	IS62WV20488BLL	SRAM 16Mb	1-3	
BSI	BS62LV8001EIP55	SRAM 8Mb	5-7	
ISSI	IS61LV5128AL-12	SRAM 4Mb	9-11	
Samsung	K6R4008V1D	SRAM 4Mb	13-15	
Atmel	AT68166F-YS18CC	SRAM 16Mb	17-18	
Samsung	K9FG08U0M	Flash 8Gb	19-22	

ALPHASAT TDP8 CTTB






ALPHASAT TDP8 Memory Test Board (MTB)







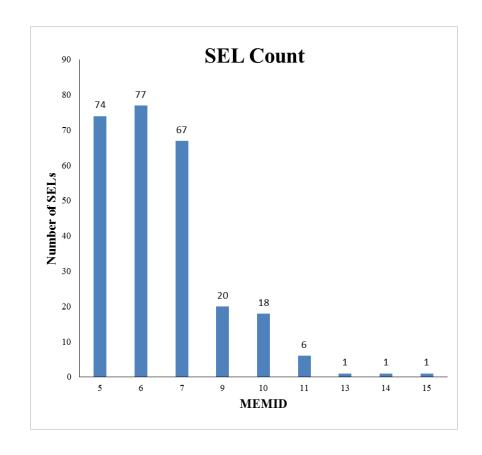
MTB



ALPHASAT TDP8 MTB SRAM, SEL

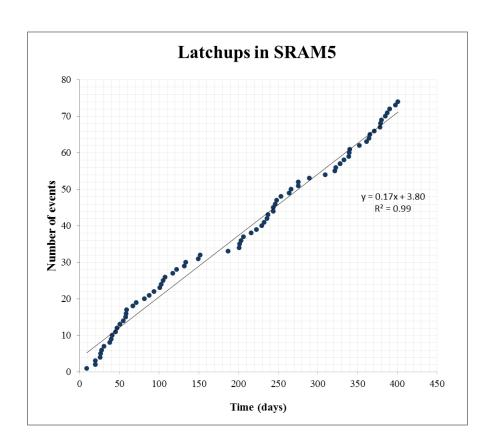


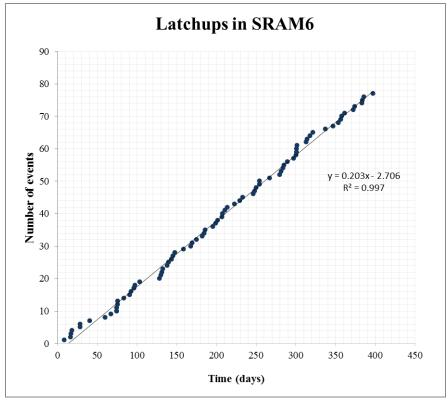
Memories on board MTB/Alphasat				
ISSI	IS62WV20488BLL	16Mb	1-3	
BSI	BS62LV8001EIP55	8Mb	5-7	
ISSI	IS61LV5128AL-12	4Mb	9-11	
Samsung	K6R4008V1D	4Mb	13-15	
Atmel	AT68166F-YS18CC	16Mb	17-18	



ALPHASAT TDP8 MTB SRAM, SEL







Time is in days since start of the experiment, suppressing time gaps

ALPHASAT TDP8 MTB, SRAM, SEL Comparison with Rate Calculations



SEL rate calculation was performed for the SRAMs using OMERE under solar maximum conditions, a sensitive volume thickness of 2 µm and 6 mm of Aluminum shielding.

The data used for the Weibull fit was taken from ground test data at 45 °C (min temperature for which data is available), whereas the temperature of the satellite in its geostationary orbit is of 24 °C approximately.

ALPHASAT TDP8 MTB, SRAM, SEL Comparison with Rate Calculations



			OMERE (solar max)		In-flight data	Ratio between results
			(latchups/day)		(latchups/day)	
IS61LV5128AL-12	4Mb	(memories 9 - 11 alphasat)		Mem. Num	ı	
				9	5.03E-02	
				10	4.53E-02	
				11	4.53E-02	
				Average		
			6.42E-02		4.70E-02	1.37
IS62WV20488BLL	16Mb	(memories 1-3 alphasat)		Mem. Num	ı	
				1	0	
				2	0	
				3	0	
				Average		
			1.25E-03		0	
BS62LV8001EIP55	8Mb	(memories 5-7 alphasat)		Mem. Num	1	
				5	1.86E-01	
				6	1.94E-01	
				7	1.69E-01	
				Average		
			4.89E-01		1.83E-01	2.67
K6R4008V1D	4Mb	(memories 13-15 alphasat)		Mem. Num	ı	
				13	2.52E-03	
				14	2.52E-03	
				15	2.52E-03	
				Average		
			5.63E-04		2.52E-03	0.22
AT68166F	16Mb	(mem 17-18 aphasat)		Mem. Num	1	
				17	0	
				18	0	
				Average		
					0	

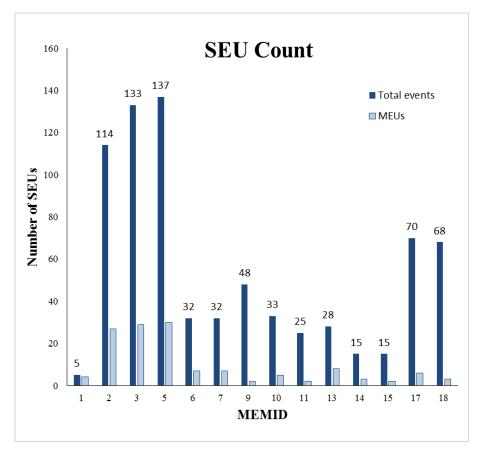
European Space Agency

ALPHASAT TDP8 MTB SRAM, SEU



High part to part variability is observed

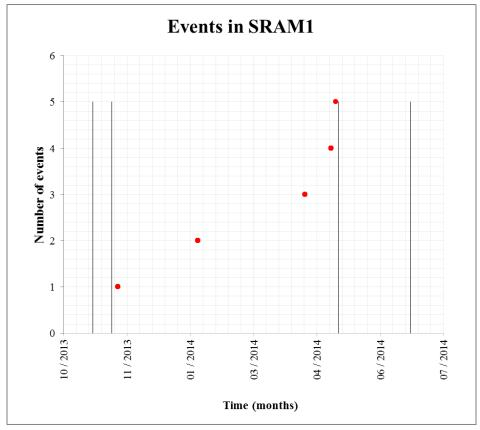
Memories on board MTB/Alphasat							
ISSI	IS62WV20488BLL	16Mb	1-3				
BSI	BS62LV8001EIP55	8Mb	5-7				
ISSI	IS61LV5128AL-12	4Mb	9-11				
Samsung	K6R4008V1D	4Mb	13-15				
Atmel	AT68166F-YS18CC	16Mb	17-18				



ALPHASAT TDP8 MTB SEL experiment, SEU

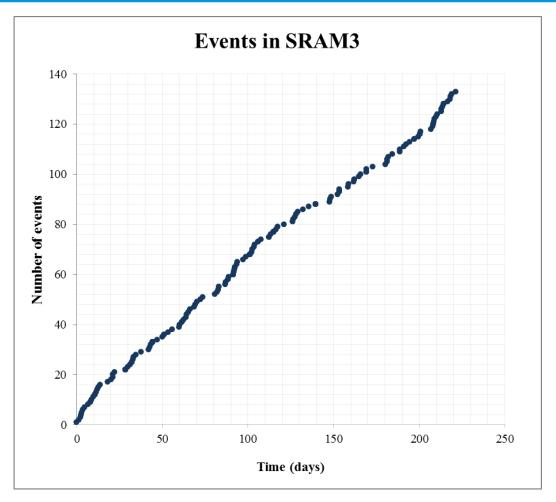


The IS62WV20488BLL (SRAMs 1-3) is prone to big events with multiple bit upsets. The memories have received 0.02 big events per day, with approximately 400 bit upsets each. In SRAM1, much less sensitive than the other two, just 5 SEUs have been recorded, and 3 of them where events with over 410 bit upsets.



ALPHASAT TDP8 MTB SEL experiment, SEU





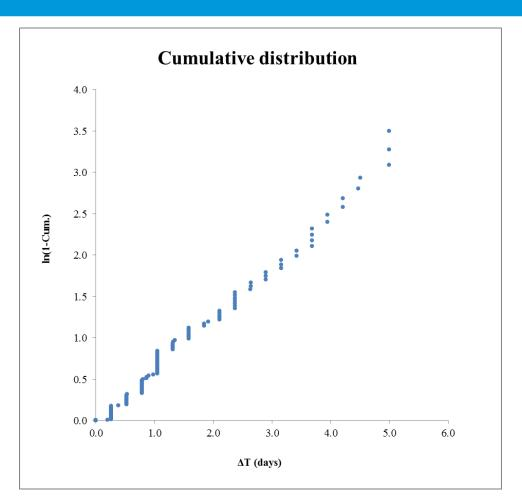
Time is in days since start of the experiment, suppressing time gaps

ALPHASAT TDP8 MTB SEL experiment, SEU



The random nature of the events for the SEU can be seen (the stairs are due to the read cycle).

Event numbers are still low to make a proper distribution



$$-\ln(1 - F(t)) = -\ln(1 - 1 + e^{-\Lambda(t)}) = \Lambda(t)$$

ALPHASAT TDP8 MTB, SEL experiment, SEU Comparison with Rate Calculations



SEU rate prediction was performed for the SRAMs using OMERE under solar maximum conditions, a sensitive volume thickness of 2 µm and 6 mm of Aluminum shielding.

The data used for the Weibull fit was taken from ground test data at 45 °C, whereas the temperature of the satellite in its geostationary orbit is of 24 °C approximately.

ALPHASAT TDP8 MTB, SEL experiment, SEU Comparison with Rate Calculations



13.00 0.126 14.00 0.068 15.00 0.068 Average 0.27 0.087 3.12 AT68166F 16Mb (mem 17-18 aphasat) Mem. Num								
(upsets/day) (upsets/day)				OMERE (solar may)		n-flight data	Ratio between results	
IS61LV5128AL-12							Natio between results	
9 0.217 10 0.149 11 0.113 Average	IS61LV5128AL-12	4Mb	(memories 9 - 11 alphasat)					
10	1301E V 3120AE-12	TIVID	(memories 9 - 11 alphasat)	Wielli. Wul		0.217		
11 0.113 Average								
Average								
1.00 0.160 2.44 1.00 0.023 2.00 0.515 3.00 0.600				Average		0.220		
1.00 0.023 2.00 0.515 3.00 0.600 Average						0.160	2.44	
2.00 0.515 3.00 0.600 Average	IS62WV20488BLL	16Mb	(memories 1-3 alphasat)	Mem. Nur	m			
3.00 0.600 Average					1.00	0.023		
Average BS62LV8001EIP55 8Mb (memories 5-7 alphasat) Mem. Num 5.00 0.619 6.00 0.144 7.00 0.144 Average 0.71 0.302 2.34 K6R4008V1D 4Mb (memories 13-15 alphasat) Mem. Num 13.00 0.126 14.00 0.068 15.00 0.068 Average 0.27 0.087 3.12 AT68166F 16Mb (mem 17-18 aphasat) Mem. Num					2.00	0.515		
1.81 0.379 4.78					3.00	0.600		
BS62LV8001EIP55 8Mb (memories 5-7 alphasat) Mem. Num 5.00 0.619 6.00 0.144 7.00 0.144 Average 0.71 0.302 2.34 K6R4008V1D 4Mb (memories 13-15 alphasat) Mem. Num 13.00 0.126 14.00 0.068 15.00 0.068 Average 0.27 0.087 3.12 AT68166F 16Mb (mem 17-18 aphasat) Mem. Num				Average				
S.00 0.619				1.81		0.379	4.78	
6.00 0.144	BS62LV8001EIP55	8МЬ	(memories 5-7 alphasat)	Mem. Nur	m			
7.00 0.144 Average 0.71 0.302 2.34 K6R4008V1D 4Mb (memories 13-15 alphasat) Mem. Num 13.00 0.126 14.00 0.068 15.00 0.068 Average 0.27 0.087 3.12 AT68166F 16Mb (mem 17-18 aphasat) Mem. Num					5.00	0.619		
Average 0.71 0.302 2.34 K6R4008V1D 4Mb (memories 13-15 alphasat) Mem. Num 13.00 0.126 14.00 0.068 15.00 0.068 Average 0.27 0.087 3.12 AT68166F 16Mb (mem 17-18 aphasat) Mem. Num					6.00	0.144		
0.71 0.302 2.34					7.00	0.144		
K6R4008V1D 4Mb (memories 13-15 alphasat) Mem. Num 13.00 0.126 14.00 0.068 15.00 0.068 Average 0.27 0.087 3.12 AT68166F 16Mb (mem 17-18 aphasat) Mem. Num				Average				
13.00 0.126 14.00 0.068 15.00 0.068 Average 0.27 0.087 3.12 AT68166F 16Mb (mem 17-18 aphasat) Mem. Num				0.71		0.302	2.34	
14.00 0.068 15.00 0.068 Average 0.27 0.087 3.12 AT68166F 16Mb (mem 17-18 aphasat) Mem. Num	K6R4008V1D	4Mb	(memories 13-15 alphasat)	Mem. Nur	m			
15.00 0.068 Average 0.27 0.087 3.12 AT68166F 16Mb (mem 17-18 aphasat) Mem. Num				1	13.00	0.126		
Average 0.27 0.087 3.12 AT68166F 16Mb (mem 17-18 aphasat) Mem. Num				1	14.00	0.068		
0.27 0.087 3.12 AT68166F 16Mb (mem 17-18 aphasat) Mem. Num				1	15.00	0.068		
AT68166F 16Mb (mem 17-18 aphasat) Mem. Num								
				0.27		0.087	3.12	
	AT68166F	16Mb	(mem 17-18 aphasat)					
						0.316		
18.00 0.307					18.00	0.307		
					Average			
1.35 0.312 4.35				1.35		0.312	4.35	

European Space Agency

ALPHASAT TDP8 MTB Flash Memories



No SEL, SEFI or SEU have been recorded for the flash memories. The absence of SEL and SEFI was expected for the short period of observation. But for SEU, the expected rates using predictions from OMERE are 0.03 ev/day in static mode. Therefore, the absence of SEU is surprising.